

How to deal with a large amount of features from an in-line inspection ?

COPEX 2010 BRUSSELS, March 25 & 26



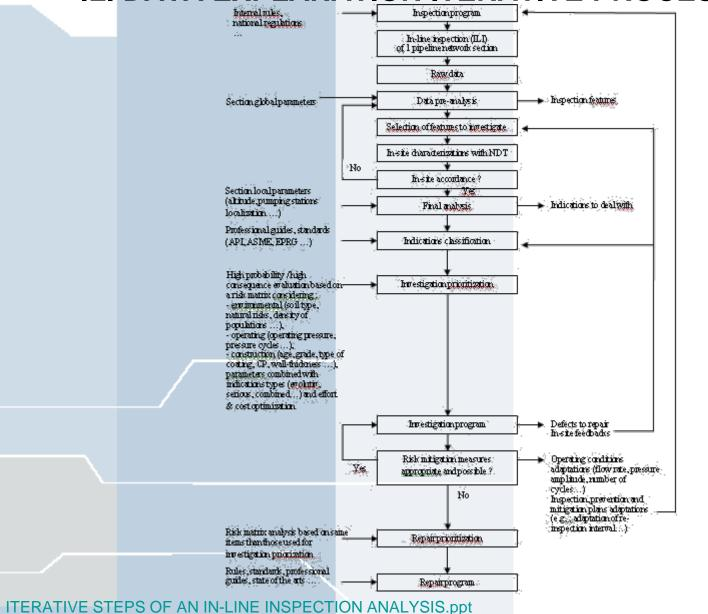


Following an important increase of the in-line inspection tools performances, pipeline operators have today to deal with a large amount of features (geometric, metal loss, cracks features ...).

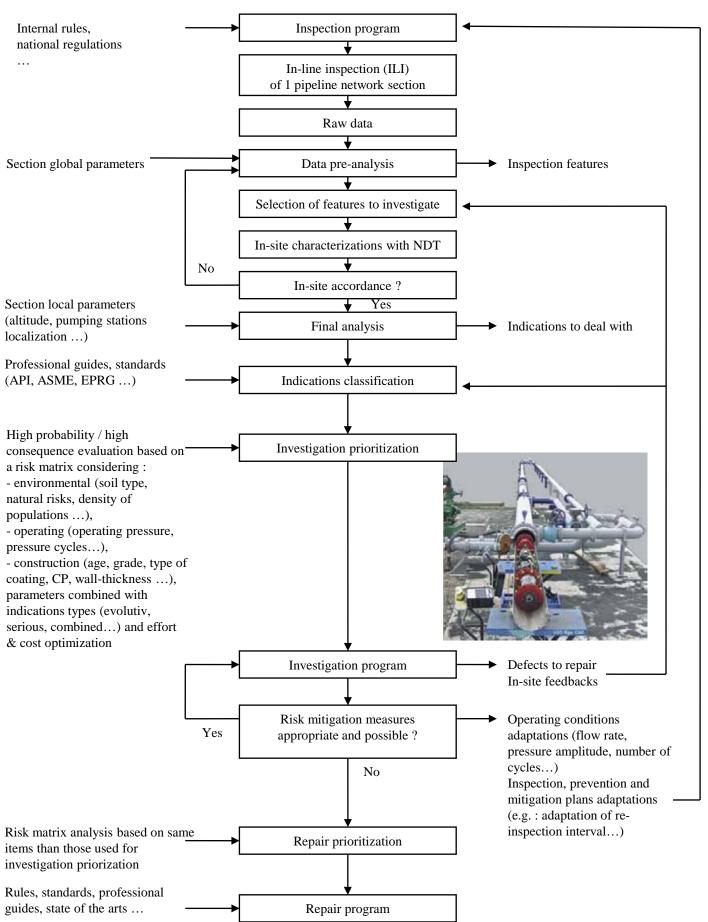
But how to succeed in dealing with all of these features with an effectiv optimization of technical and economical aspects, with the permanent concern of goods and human safety and environment preservation ?

The main purpose of this presentation is to suggest guidelines and has not the pretention to give a unique way simply because each pipeline operator deals with its own strains and specificities ...

ILI DATA EXPLANATION ITERATIVE PROCESSUS



ILI DATA EXPLANATION ITERATIVE PROCESSUS



IN-SITE CHARACTERIZATIONS

12

In-site NDT and measurements :

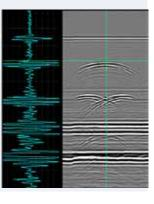
- MPI,





ITERATIVE STEPS OF AN IN-LINE INSPECTION ANALYSIS.ppt

- Phased Array ...





IN-SITE CHARACTERIZATIONS AND DATA PRE-ANALYSIS COMPARISON LOOP

ITERATIVE STEPS OF AN IN-LINE INSPECTION ANALYSIS.ppt Défaut : D1810 Nature racleur : Corrosion en ZAT Nature réelle : Corrosion en ZAT Pk Racleur : 59 663 Épaisseur résiduelle racleur : 3.5 mm Epaisseur résiduelle mesurée : 3.5 mm ÷ Area Distance Feat. Rad. Let Pipe Comment Pos In Ho. Ho. [m] Туре 007 - 002454935 024 Crack-Like ext 014 - 040912 202 20071.397 Crack-Like of CAA ext 25403.22 017 - 06628 2573 Mil Anomaly ext 017 - 06437257 5400 47 zock-Like ext 020 - 01481 3035 Crack-Like at GAN ext 9632.658 020 - 02312 3035 Crack-Like ext ext 020 - 02312 3035 29633.690 Crack-Like 020 - 02312 ext 1.8 1.0-2 In Base Mat 6.5 3035 Track-Like 020 - 0149123035 29634.988 Crack-Like ext 147 32 224 1.5 1.0-2.0 In Base Mat. 6.5 020 - 015158 3035 29640.520 Mil Anomaly ext 310 1.0-2.0 27 In Base Mat. 6.5 28 19 1.3

020 - 015181

3035 29641.402 Mil Anomaly at GW

fice.

72

153

0.8

<1.0

69 In Base Mat.

6.5

PROFESSIONAL GUIDES, STANDARDS & LABORATORY TESTINGS

General standards as API 579 "Fitness For Service", professionnal guides

or specific standards for :

- Cracks with models :
 - Corlas,
 - PAFFC,
 - CANMET ...
- Metal loss ERF calculations with :
 - RSTRENG Effective Area or 0.85 dL,
 - ASME B31G,
 - DNV RP-F101,
 - BS7910,
 - SHELL 92 ...

Rappert da rollevé a 35.2% seue 305.5% Serie seu

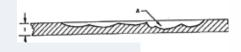






Schima d'une convosion et du quadrillage

	Α	B 0#	C	D	E	F	0	H	1	K	L	M
2	0	1.5	25	2.3	1.0	1.2	0	0	0.8	2.8	22	0
5	0	1.0	23	2,4	24	27	23	24	21	2.8	2.9	0.5
4	0	0.0	0.6	45	1.1	1.8	1.9	2.5	1.9	0.7	0.5	0.5







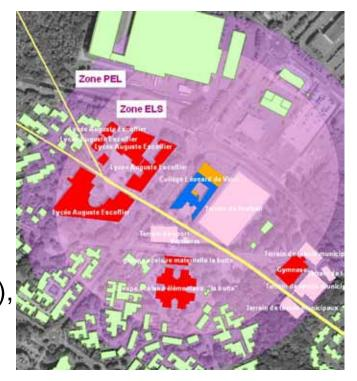
- Dents calculations with :
 - ASME B31-4 and B31-8,
 - EPRG (especially for combined dents),
 - API 1160 ...

and also laboraty testings (rupture pressure, fatigue testings ...) for particular defects ...

ENVIRONMENTAL PARAMETERS



- natural risks (sysmic areas, erosion ...),
- high-density of population areas,
- road/rail/water ways crossings,
- soil types and characteritics (sand, rocks ...),
- buried depth …




INDICATION/DEFECT TYPES

Elements to take into account :

- design defects (lack of thickness ...),
- defects with cinetics (cracks, ...),
- combined defects,
- defects on welds or in HAZ





HAZ distance

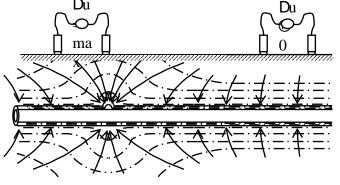
DATA GATHERING

All available data are usefull like :

- survey informations,
- incident and operation historic,
- CP monitoring,
- metallographic prints,
- CIPS, DCVG ...







MITIGATION MEASURES

Mitigation measures may consist in :

- operating conditions adaptations (flow rate, pressure amplitude, number of cycles ...),
- inspection and/or survey plans adaptations (e.g. : adaptation of re-inspection interval in order to estimate a corrosion evolution speed ...)
- technical adaptations (e.g. : anodic field implementation...)

